

Saroyan Hardwoods

MOULDINGS

Pocket Guide



Request Your Full-Size Catalog Today!



With profiles shown actual size, the 244 page *Premium Series** Catalog is an indispensable companion to this Pocket Moulding Guide. It contains everything needed to complete your interior finish project.

More than just a moulding catalog, it is a complete finish trim guide. Included are five unique in stock moulding collections. Profile selection is now simple with the full-color and detailed architectural renderings and room illustrations.

Call (800) 624-9309 or email info@SaroyanLumber.com

Request Your Flooring Catalog Today!

Saroyan's standard flooring species include Walnut, Hickory/Pecan, White Oak, Sapele, Red Oak, and Maple or custom species from Alder to Zebrawood. Stock includes a variety of grades from nearly clear to character/rustic grades.

Features include lengths up to 12 feet and widths from 1½" to 12". Other services include, beveling, hand distressing, pegging and custom finishing.

Saroyan also manufactures pattern floors including Herringbone, Chevron and Custom Parquet.



Call (800) 624-9309 or email info@SaroyanLumber.com

Hardwood Mouldings	
Applied Mouldings	9, 18-19, 29
Bases & Base Shoe	7–9, 23
Base Caps	9, 18
Beaded Paneling	20
Bed Mouldings	15
Casings	3–6, 17, 22
Casing Backbands	3
Chair Rails	17
Corner Mould	20
Cove Mouldings	14, 21
Crowns	. 10–15, 23-24
Door Stops	19
Miscellaneous Mouldings	19–20
Flooring Accessories	20-21, 31
Panel Mouldings, Applied	18–19, 29
Panel Mouldings, Rabbetted	9, 18-19, 29
Plinth Blocks	6, 9
Rounds, Quarter, Half and Full	21
Scribe	20
Window Stools & Lintel Mouldings	20
MDF Mouldings	
Bases	7-8, 23
Casings	4-5, 22
Crowns	23–24
Palassé [™] Mouldings	
Applied Mouldings	26, 28
Backbands	
Casings	25
Chair Rails	
Crowns	
Moulding Accessories	
Corner Blocks	34
Dentil Mouldings	
Flexible Resin Mouldings	
Plinth Blocks	
Radius Base Corners	
Radius & Curved Millwork	
Radius Panel Moulding	
Rope Mouldings	

Hardwood Mouldings

The Premium Series® is the largest, most diverse coordinated moulding program available in the U.S. from a single manufacturer. These in-stock products are manufactured from quality hardwood, using the latest woodworking technology. Mouldings are available in as many as ten hardwood species, ensuring professional results for the most challenging design and multi-species applications. All paint-grade mouldings are manufactured from solid, durable hardwood, providing sharp, crisp details and superior finish qualities.

Multiple Species Mouldings

With over 100 profiles stocked in up to ten hardwood species, *The Premium Series®* offers an unparalleled selection of Multiple Species Mouldings. Multiple Species profiles are designed to coordinate with all of *The Premium Series®* Collections. A virtually unlimited range of design possibilities is at your fingertips-without the cost of custom runs. Select from a complete range of wood species and a full array of matching hardwood accessories, radius work and carvings. *The MS symbol denotes multiple species availability.*

MDF Mouldings

Designed to coordinate with all of our hardwood collections, Premium Series® MDF Mouldings are the most economical solution for paint-grade applications. Pre-primed and manufactured from the highest-quality Medium Density Fiberboard, MDF profiles are typically stocked in 17-foot lengths.

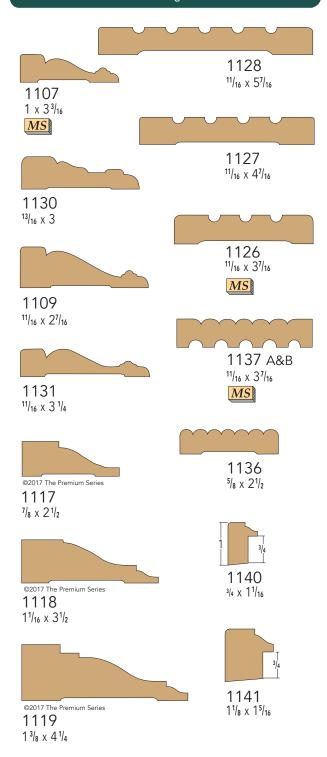
Palassé™ Mouldings

Using techniques reminiscent of Old World craftsmanship, each Palassé™ Moulding is made from our own handmade masterpiece. Crafted from high-quality solid hardwood, these embellished mouldings display elegant artistic detailing. Each Palassé™ Moulding coordinates seamlessly with our other hardwood products and can be used as an accent in special areas or throughout a project for a spectacular architectural statement.

Moulding Accessories

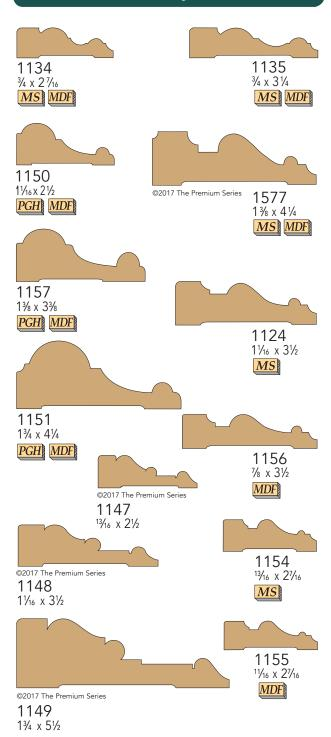
A complete line of in-stock Moulding Accessories is available, including flexible resin mouldings, stock and custom radius pieces, plinth blocks, corner blocks and radius corners. Stocked in up to eight species of hardwood to match and complement our other wood products, these high-quality accessories help you achieve a fully detailed professional installation.

Casing :



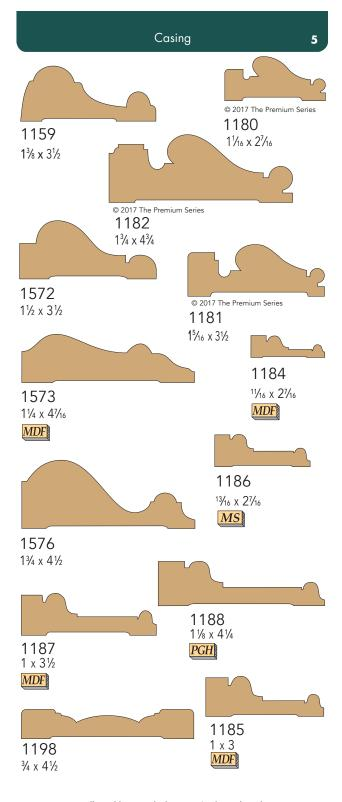
All mouldings stocked in Paint Grade Hardwood.

MULTIPLE SPECIES: Also stocked in Alder, Beech , Cherry, Mahogany, White Maple, Red Oak, Sapele, Walnut and White Oak.



MS MULTIPLE SPECIES: Also stocked in Alder, Beech , Cherry, Mahogany, White Maple, Red Oak, Sapele, Walnut and White Oak.

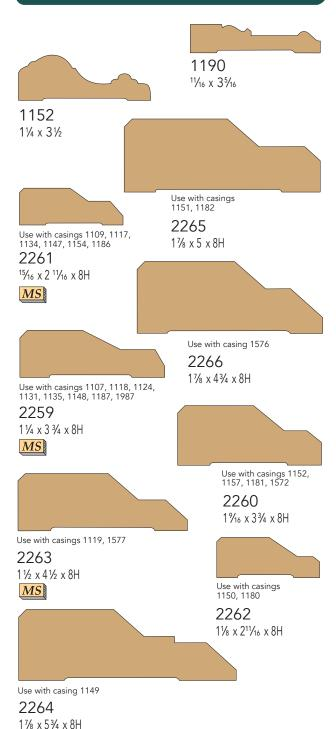
The Premium Series®
FINE HARDWOOD MOULDINGS AND FINISH PRODUCTS



MULTIPLE SPECIES: Also stocked in Alder, Beech , Cherry, Mahogany, White Maple, Red Oak, Sapele, Walnut and White Oak.

The Premium Series®
FINE HARDWOOD MOULDINGS AND FINISH PRODUCTS

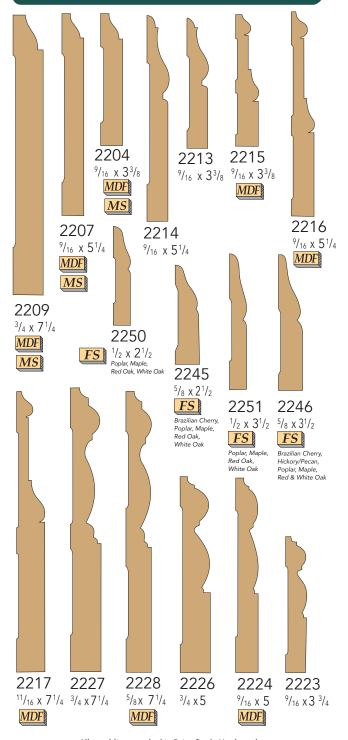




MS MULTIPLE SPECIES: Also stocked in Alder, Beech , Cherry, Mahogany, White Maple, Red Oak, Sapele, Walnut and White Oak.

The Premium Series®
FINE HARDWOOD MOULDINGS AND FINISH PRODUCTS

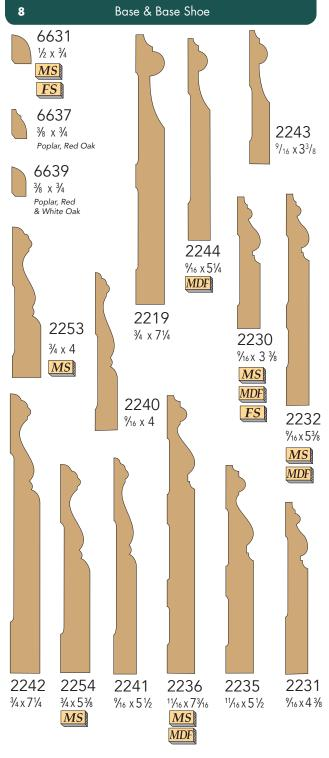
Base 7



All mouldings stocked in Paint Grade Hardwood.

FS FLOORING SPECIES: Stocked in most flooring species. Call for Details.

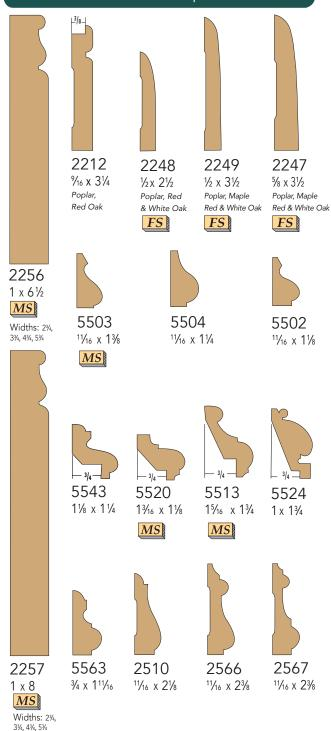
MULTIPLE SPECIES: Also stocked in Alder, Beech , Cherry, Mahogany, White Maple, Red Oak, Sapele, Walnut and White Oak.



 $\label{eq:all-mouldings} \textbf{All mouldings stocked in Paint Grade Hardwood}.$

FS FLOORING SPECIES: Stocked in most flooring species. Call for Details.

MS MULTIPLE SPECIES: Also stocked in Alder, Beech , Cherry, Mahogany, White Maple, Red Oak, Sapele, Walnut and White Oak.



FS FLOORING SPECIES: Stocked in most flooring species. Call for Details.

MS MULTIPLE SPECIES: Also stocked in Alder, Beech , Cherry, Mahogany, White Maple, Red Oak, Sapele, Walnut and White Oak.

10 Crown N2º Nº S 3303 3305 3304 3302 3301 3300 5/8 x 4 1/2 % x 3 1/4 % x 23/4 % x 21/4 ½ x 1% 3/4 X 3/4 MS MS MS MS MS MS Poplar, Red Oak **MDF** MDF 5² Sy. ζÔ, 3310 ß $1^{1}/_{4} \times 5^{7}/_{8}$ MDF 3307 MS 3318 3/4 x 6 3/8 $\frac{3}{4} \times 4\frac{1}{8}$ 3311 $3/_4 \times 4^{1}/_2$ © 2017 The Premium Series KS, ß

All mouldings stocked in Paint Grade Hardwood.

3335

11/16 x 6

3336

15/16 x 8

PGH

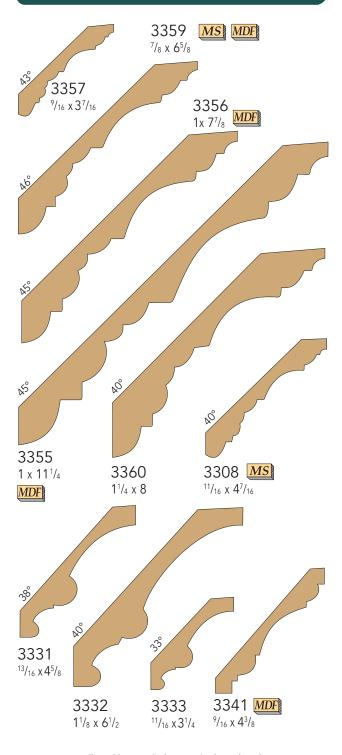
25°

3337

15/16 x 43/8

MS MULTIPLE SPECIES: Also stocked in Alder, Beech , Cherry, Mahogany, White Maple, Red Oak, Sapele, Walnut and White Oak.

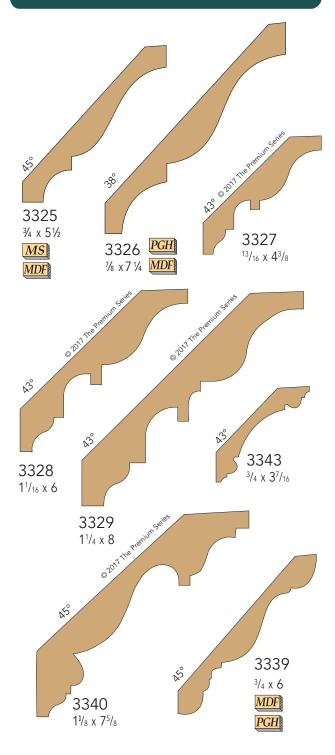
Crown 11



All mouldings stocked in Paint Grade Hardwood.

MS MULTIPLE SPECIES: Also stocked in Alder, Beech , Cherry, Mahogany, White Maple, Red Oak, Sapele, Walnut and White Oak.

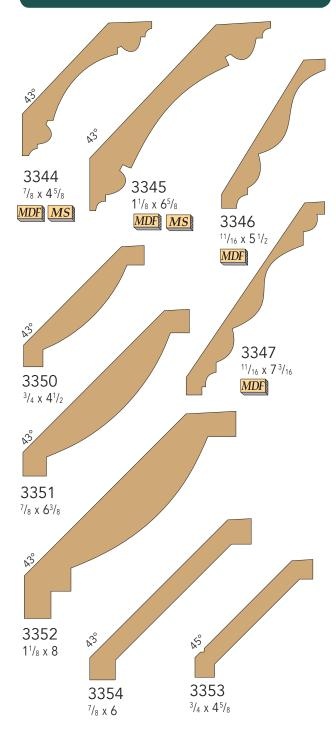
12 Crown



All mouldings stocked in Paint Grade Hardwood.

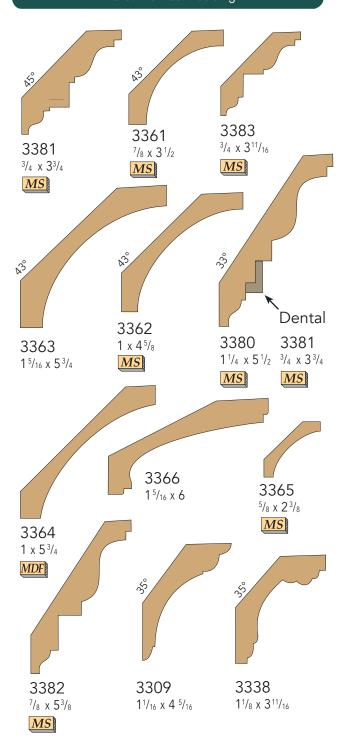
MS MULTIPLE SPECIES: Also stocked in Alder, Beech , Cherry, Mahogany, White Maple, Red Oak, Sapele, Walnut and White Oak.

Crown 13

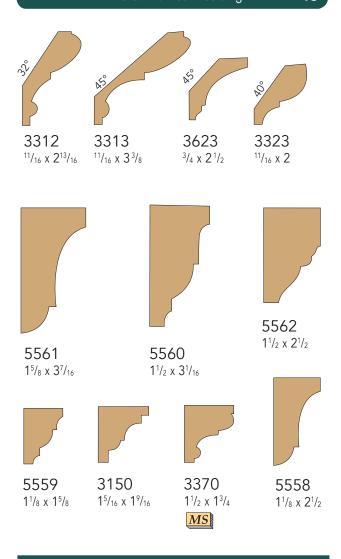


All mouldings stocked in Paint Grade Hardwood.

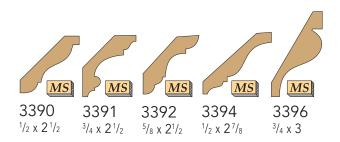
MS MULTIPLE SPECIES: Also stocked in Alder, Beech , Cherry, Mahogany, White Maple, Red Oak, Sapele, Walnut and White Oak.



MULTIPLE SPECIES: Also stocked in Alder, Beech , Cherry, Mahogany, White Maple, Red Oak, Sapele, Walnut and White Oak.



Cabinet Crown Moulding



All mouldings stocked in Paint Grade Hardwood.

MULTIPLE SPECIES: Also stocked in Alder, Beech , Cherry, Mahogany, White Maple, Red Oak, Sapele, Walnut and White Oak.



 $\begin{array}{l} 9125 \\ 8^{1}/_{4W} \ x \ 26_{H} \ x \ 8^{1}/_{2D} \end{array}$



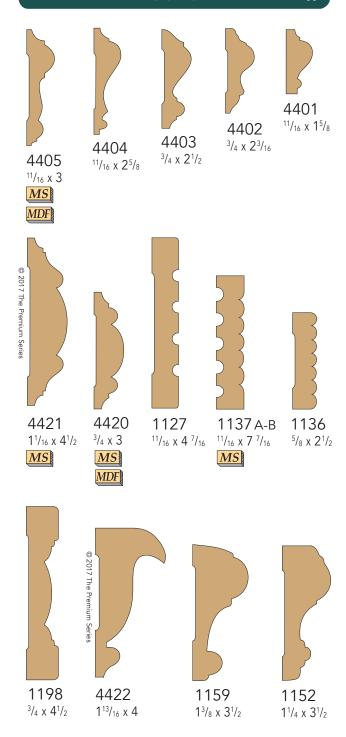


9135 8w x 26_H x 8¹/_{4D}

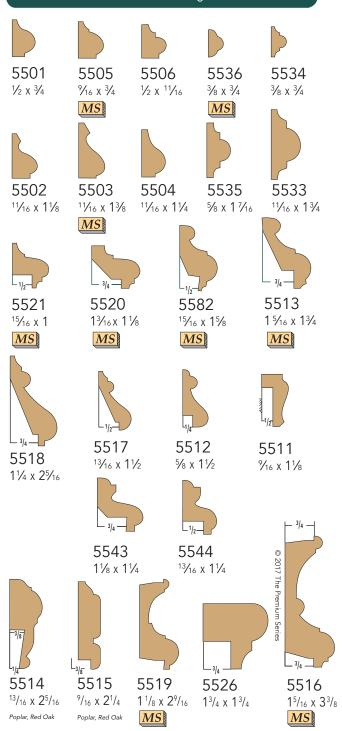
MS

All mouldings stocked in Paint Grade Hardwood.

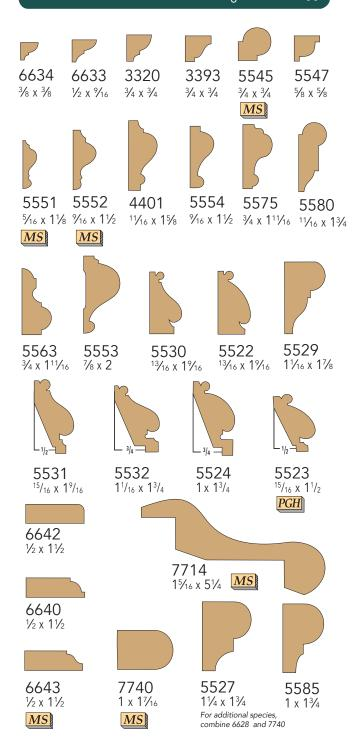
MULTIPLE SPECIES: Also stocked in Alder, Beech , Cherry, Mahogany, White Maple, Red Oak, Sapele, Walnut and White Oak.



MS MULTIPLE SPECIES: Also stocked in Alder, Beech , Cherry, Mahogany, White Maple, Red Oak, Sapele, Walnut and White Oak.




MS MULTIPLE SPECIES: Also stocked in Alder, Beech , Cherry, Mahogany, White Maple, Red Oak, Sapele, Walnut and White Oak.

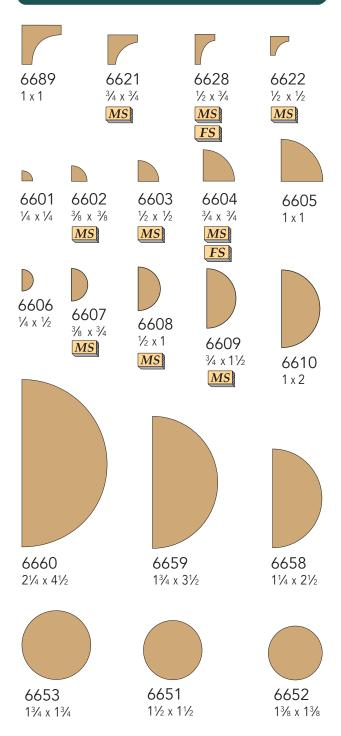


MS MULTIPLE SPECIES: Also stocked in Alder, Beech , Cherry, Mahogany, White Maple, Red Oak, Sapele, Walnut and White Oak.



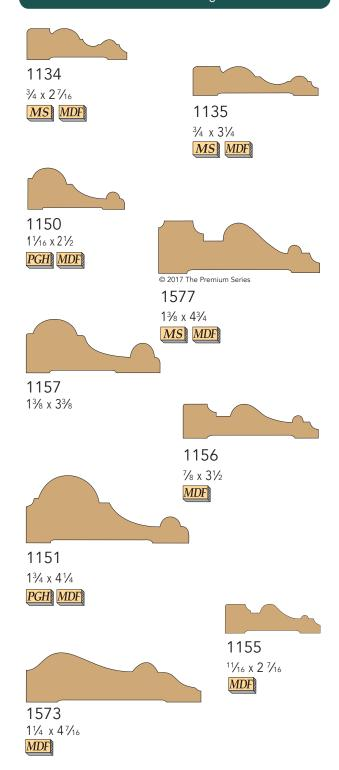


MS MULTIPLE SPECIES: Also stocked in Alder, Beech , Cherry, Mahogany, White Maple, Red Oak, Sapele, Walnut and White Oak.

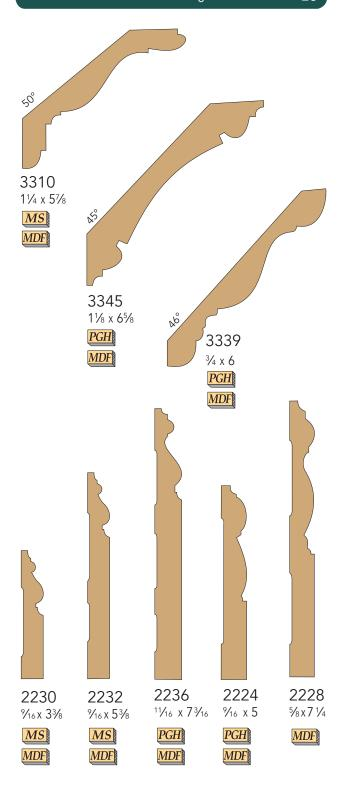


FS FLOORING SPECIES: Stocked in most flooring species. Call for Details.

MS MULTIPLE SPECIES: Also stocked in Alder, Beech , Cherry, Mahogany, White Maple, Red Oak, Sapele, Walnut and White Oak.

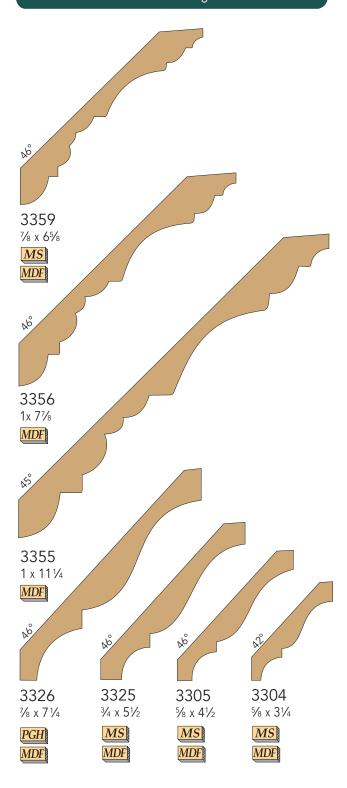


All MDF mouldings are pre-primed and typically stocked in 17 foot lengths



All MDF mouldings are pre-primed and typically stocked in 17 foot lengths

 $\begin{array}{ccc} The \ Premium \ Series^{\circledast} \\ {\rm Manufactured \ by \ Saroyan \ \ \ \ www.saroyanlumber.com} \end{array}$



All MDF mouldings are pre-primed and typically stocked in 17 foot lengths



© 2017 The Premium Series 1924-E03 11/8 x 31/2



1924-F03 11/4 x 31/2





1987-F03 1 x 3½



© 2017 The Premium Series

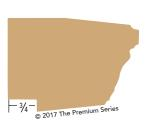
1987-E03 1 x 3½



© 2017 The Premium Series

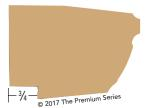
1987-R03

1 x 3½



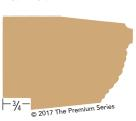
1946-A07

1% x 21/16



1946-F07

1% x 21/16



1946-R07

1% x 27/16

All Palassé mouldings are stocked in Paint Grade Hardwood. Palassé Mouldings are individually crafted and may have slight variations in profile or pattern as a part of this process.



1944-A03

15/16 x 15/16



1944-E03

15/16 x 15/16



© 2017 The Premium Series

1944-F03

15/16 x 15/16



1944-R03

15/16 x 15/16



© 2017 The Premium Series

5970-A03

11/16 x 19/16



5970-E03

11/16 x 1 1/16





5972-A07

7/8 x 27/16





© 2017 The Premium Series



5972-E07 7/8 x 27/16

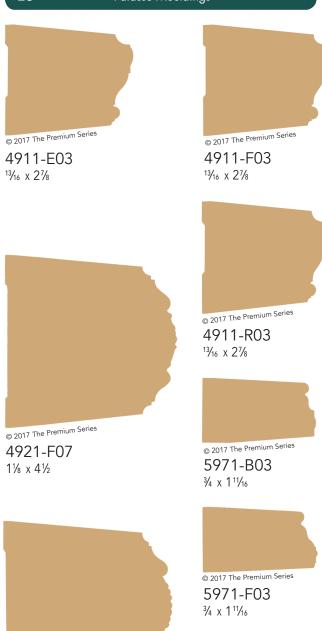
5972-R07 $\frac{7}{8} \times \frac{27}{16}$

All Palassé mouldings are stocked in Paint Grade Hardwood. Palassé Mouldings are individually crafted and may have slight variations in profile or pattern as a part of this process.



All Palassé mouldings are stocked in Paint Grade Hardwood. Palassé Mouldings are individually crafted and may have slight variations in profile or pattern as a part of this process.

3945-F09
⁷/₈ x 6¹¹/₁₆




© 2017 The Premium Series

4921-R07

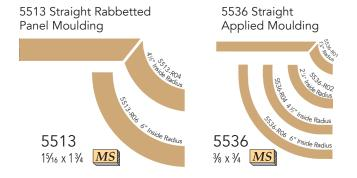
© 2017 The Premium Series 5971-R03 3/4 x 111/16

All Palassé mouldings are stocked in Paint Grade Hardwood. Palassé Mouldings are individually crafted and may have slight variations in profile or pattern as a part of this process.

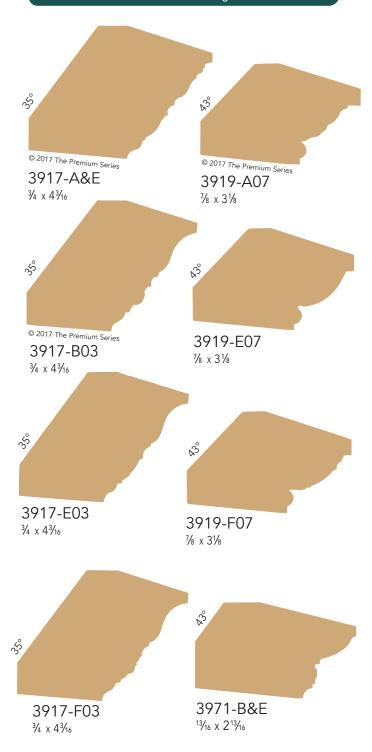


Rosette Carving 9204 and Corner Carvings 9234, 9236 and 9238 are designed to fit all 41/2" Radius Panel Mouldings.


Radius Panel moldings are stocked as quarter circles with square ends. Slight adjustments to profile at joints may be necessary during installation. Radius moulding profiles are optimized for best fit to straight mouldings when used as a quarter circle.




All Palassé mouldings are stocked in Paint Grade Hardwood.
Palassé Mouldings are individually crafted and may have slight variations in profile or pattern as a part of this process.



All Palassé mouldings are stocked in Paint Grade Hardwood.
Palassé Mouldings are individually crafted and may have slight variations in profile or pattern as a part of this process.



Flooring Accessories

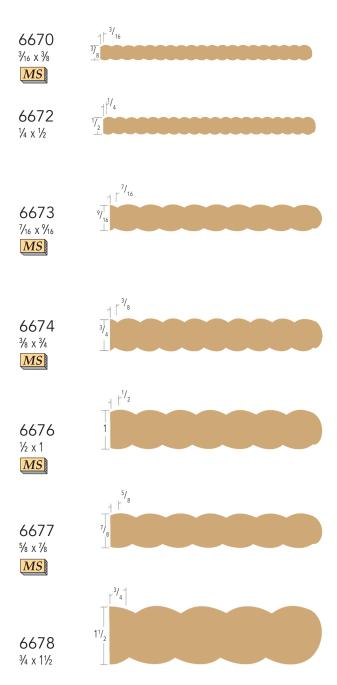


All Palassé mouldings are stocked in Paint Grade Hardwood

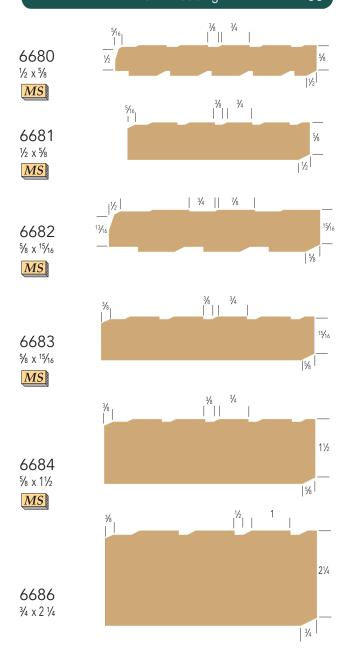
FLOORING SPECIES: Stocked in most flooring species. Call for Details.

Palassé Mouldings are individually crafted and may have slight variations

in profile or pattern as a part of this process.



MULTIPLE SPECIES: Also stocked in Alder, Beech , Cherry, Mahogany, White Maple, Red Oak, Sapele, Walnut and White Oak.



MS MULTIPLE SPECIES: Also stocked in Alder, Beech , Cherry, Mahogany, White Maple, Red Oak, Sapele, Walnut and White Oak.

CORNER BLOCKS

Turned Corner Blocks 1163 thru 1165 (above left) and Carved Corner Block 1166 (above right) are shown with Casing 1126. Corner Blocks are also available in custom sizes and species.

1162

1166

1/8 x 23/4 x 23/4

1 x 3¾ x 3¾ *MS*

1163

1 x 3 ¾ x 3 ¾

MS

1164

1 x 4¾ x 4¾

MS

1165

1 x 5 3/4 x 5 3/4

PLINTH BLOCKS

Plinth Blocks are stocked in standard widths of 2 ¾", 3 ¾", 4 ¾", and 5 ¾". Special widths are available upon request.

2256 1 x 6 ½

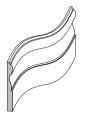
2257 1 x 8

MS

MS

All mouldings stocked in Paint Grade Hardwood.

MULTIPLE SPECIES: Also stocked in Alder, Beech , Cherry, Mahogany,
White Maple, Red Oak, Sapele, Walnut and White Oak.

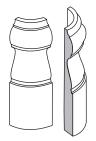


In addition to Curved Hardwood and Lightweight MDF, Flexible Resin Bases are made to match every stock or custom profile.

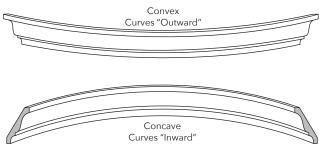
Resin mouldings conform to contours and allow economical installations on curved walls.

Radius Corner Blocks are available for all stock or custom Base, Chair Rail, and Crown profiles. Wooden segments are designed to fit standard 34" radius drywall corners.

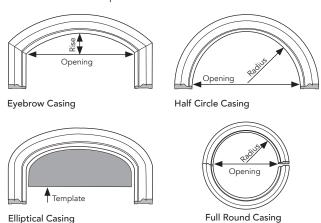
Corners can be manufactured in any wood species and are available in custom radii upon request.

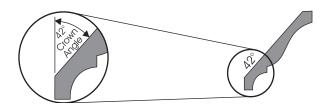


Curved Hardwood, Lightweight MDF and Flexible Resin Crowns are available to accommodate both convex and concave applications as illustrated. All stock or custom crowns can be made to match any wall radius or curve.



Curved Hardwood, Lightweight MDF and Flexible Resin Casings provide simple solutions to all types of curved openings. From Elliptical to Half-round, Eyebrow or Oval; mouldings are available for all stock or custom profiles.





	For 90° Corners (Inside and Outside Corners)		For 45° Corners (Also 3 piece corners for Bullnose Drywall)	
Crown	Miter	Blade	Miter	Blade
Angle	Angle	Angle	Angle	Angle
25	22.9	39.9	9.9	20.3
26	23.7	39.5	10.3	20.1
27	24.4	39.1	10.7	19.9
28	25.1	38.6	11.0	19.7
29	25.9	38.2	11.4	19.6
30	26.6	37.8	11.7	19.4
31	27.3	37.3	12.0	19.1
32	27.9	36.8	12.4	18.9
33	28.6	36.4	12.7	18.7
34	29.2	35.9	13.0	18.5
35	29.8	35.4	13.4	18.3
36	30.4	34.9	13.7	18.0
37	31.0	34.4	14.0	17.8
38	31.6	33.9	14.3	17.6
39	32.2	33.3	14.6	17.3
40	32.7	32.8	14.9	17.0
41	33.3	32.3	15.2	16.8
42	33.8	31.7	15.5	16.5
43	34.3	31.1	15.8	16.3
44	34.8	30.6	16.1	16.0
45	35.3	30.0	16.3	15.7
46	35.7	29.4	16.6	15.4
47	36.2	28.8	16.9	15.1
48	36.6	28.2	17.1	14.8
49	37.0	27.6	17.4	14.5
50	37.5	27.0	17.6	14.2
51	37.9	26.4	17.8	13.9
52	38.2	25.8	18.1	13.6
53	38.6	25.2	18.3	13.3
54	39.0	24.6	18.5	13.0
55	39.3	23.9	18.7	12.7

* Use these angles as a guide; job site conditions or mouldings may vary.











Sales • Manufacturing • Distribution • HQ / Support 6230 South Alameda Street, Huntington Park, CA 90255

FACILITIES

Corporate Headquarters:

Huntington Park, CA Ph: (800) 624-9309 Fax: (323) 589-2028 Fresno, CA Ph: (559) 549-6702 Fax: (559) 456-2820 Livermore, CA Ph: (925) 960-1970 Fax: (925) 960-1975 San Marcos, CA Ph: (760) 736-9337 Fax: (760) 736-9372

email: info@saroyanlumber.com • web: saroyanlumber.com













Ask for our FSC®-certified products.

This guide is protected under the copyright laws of the United States and may not be reproduced in whole or in part without the written permission of the copyright holder. All rights reserved. Violators will be prosecuted.

All products manufactured in the U.S.A. by Saroyan Lumber Company Inc.

©2017 Saroyan Lumber Company, Inc.